User Guide for ROMP - Composition Payment (Moneylenders)



Step 1: Select Pay Bills



Step 2: Select Government



Step 3: Select Ministry of LAW



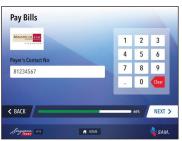
Step 4: Select the type of service



Step 5: Select the sub-type of service that you are making payment to



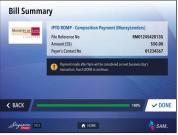
Step 6: Key in File Reference No. then click NEXT



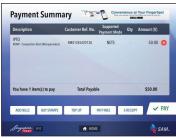
Step 7: Key in Payer's Contact No, then click NEXT



Step 8: Key in Amount, then click NEXT



Step 9: Confirm information is correct, then click DONE. If you wish to amend any information, click BACK



Step 10: Verify payment information, then click PAY



Step 11: Insert NETS card for payment



Step 12: Transaction completed. Receipt will be generated